

AiFace- Mercury with Access Control

Linux-Based
Time & Attendance with Visible Light
Facial recognition











Proactive Facial New Height of Recognition Anti-Spoofing

Speedy Wide Pose Recognition Accepta

Wide Pose Angle Touchless for Acceptance Better Hygiene

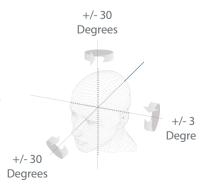
Features

- Visible Light Facial Recognition
- Anti-spoofing algorithm against print attack(laser, color and B/W photos), videos attack and 3D mask attack
- 2.8 inch Tocuh Screen
- Supplement lighting with adjustable brightness
- Exquisite and compact, easy to install.
- Support Multiple Language

Recognition distance up to 2m long and extra wide angle recognition

The recognition distance has been greatly extended up to 2 meters long, which significantly improves maximum traffic rate. While most of algorithms only support 15-degree angle, AiFace- Mercury doubles the detection angle in terms of head rotation & tilt to ± 1.00

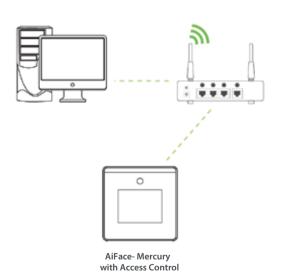




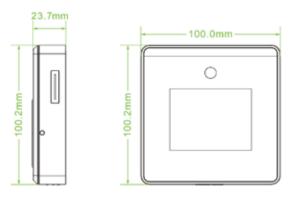
Specifications:

Display	2.8-inch Touch Screen
Face Capacity	800
User Capacity	800
Transactions	150,000
Operation System	Linux
Access Control Interface	Electro Magnetic Lock/ Electric Lock, Door Sensor, Exit Button, No Touch Sensor.
Hardware	900MHZ Dual Core CPU Memory 512MB R AM / 512 MB ROM 2MP WDR Low Light Camera Adjustable Light Brightness LED
Communication	TCP/IP, Wifi
Face Recongntion Speed	≤1s
Biometrics Algorithms	Face VX5.8
Power Supply	5V/2A
Working Humidity	10%-90%
Working Temperature	-10 °C- 45 °C
Dimensios (W*H*D)	100*100.2*23.7mm
Supported Software	eTimeTracklite

Configuration:



Dimensions(mm)





Disclaimer: Brief specifications are mentioned here. Specifications may change without prior notice. Customers are advised to check with us before purchase. Actual product may differ slightly to that depicted for ongoing product development



